

Sweden and the United States

United States in Sweden



Sweden in the United States

64,500

289,100

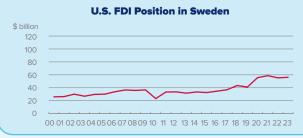
Jobs directly supported by majority-owned bank and non-bank affiliates. Estimates for 2023. Total U.S.-related jobs are likely to be higher, because these figures do not include jobs created by trade flows, indirect employment effects through distributors or suppliers, or via non-equity arrangements such as strategic alliances, joint ventures, or other deals.

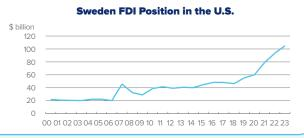


\$104.9 bn

Foreign Direct Investment (FDI), 2023

U.S. FDI in Sweden was relatively flat in 2023. Meanwhile, Sweden's investment stock in the U.S. continues its rise. However, the value added of Swedish affiliates in the U.S. (\$26 billion) exceeds that of U.S. foreign affiliates in Sweden (\$11 billion). The employment balance is heavily skewed in favor of the United States, with Swedish firms estimated to employ over quadruple the amount of workers that U.S. firms employ in Sweden.





Foreign direct investment position, historic-cost basis, 2000-2023.

Trade in Goods

\$8.2 bn

U.S. Goods Exports to Sweden, 2024

The U.S. supplied 3.8% of Sweden's total imports..

10.3% ...but the U.S. share increases to 10.3% when intra-EU trade is excluded from the total.

\$18.0 bn

U.S. Goods Imports from Sweden, 2024

The U.S. received 9.3% of the total goods Sweden exported to the world...

20.3% ...but the U.S. share increases to 20.3% when intra-EU trade is excluded from the total.

Top Five U.S. Goods Exports to Sweden (2023, \$Millions)



Top State Exporters of Goods to Sweden (2023, \$Millions)



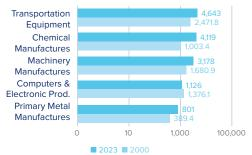
2 684.7 North Carolina

611.4 New Jersey

595.1 California

6 377.9 Michigan

Top Five U.S. Goods Imports from Sweden (2023, \$Millions)



Top State Importers of Goods from Sweden (2023, \$Millions)

1	2	3	4	6
3,694.3 North Carolina	2,264.9 Pennsylvania	1,411.1 New Jersey	1,070.0 Kentucky	901.7 Ohio

\$7.6 bn

U.S. Services Exports to Sweden, 2023



\$3.8 bn

U.S. Services Imports from Sweden, 2023

Sources: Bureau of Economic Analysis; U.S. Commerce Department; International Monetary Fund; Office of Trade and Economic Analysis.