

Vermont and Europe



2012 2022

9.500

Since 2012: +1,300 (+15.9%)

European companies account for

65% of foreign affiliate jobs

Employment within Vermont, 2022

Country	Employment
Netherlands	3,750
United Kingdom	1,750
Canada	1,600
France	1,500
Germany	600

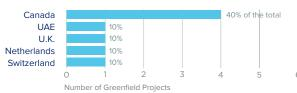
On a country basis, Dutch companies operating in Vermont represented 26% of total foreign affiliate employment in Vermont, with Dutch multinationals supporting approximately 2,950 more jobs in 2022 than in 2012.

*Netherlands and U.K. employment data suppressed to avoid disclosure of individual company data. Range of 2,500 - 4,999 employees given for the Netherlands; 1,000-2,499 employees for the U.K.)

Jobs directly supported by European investment. Total European-related jobs are likely to be higher, because these figures do not include jobs created by trade flows, indirect employment effects through distributors or suppliers, or via non-equity arrangements such as strategic alliances, joint ventures, or other deals.



Sources of Greenfield Foreign Direct Investment (FDI)





Greenfield Projects (July 2014 - June 2024)

Number of projects does not directly translate to value of projects or jobs added. Greenfield FDI is investment in new assets. Greenfield projects listed on the right hand side are Greenfield projects in the state from all countries.



Vermont Goods Exports to Europe, 2023

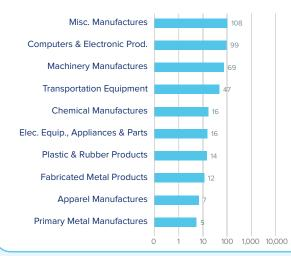
\$422.6 m

One-quarter of Vermont's exports to Europe consisted of miscellaneous manufactures, closely followed by computers & electronic products.

Top European Export Markets, 2023

Country	Exports (\$ millions)
Germany	112
United Kingdom	76
Netherlands	60
Ireland	35
France	34

Top Ten Exports to Europe, 2023 (\$ millions)



Vermont Goods Imports from Europe, 2023

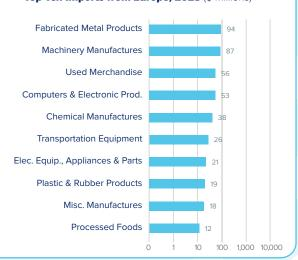
\$504.1 m

Vermont imports a range of goods from Europe. Fabricated metal products, machinery, and used merchandise were among the top imports in 2023.

Top European Import Markets, 2023

Country	Imports (\$ millions)
Germany	92
France	91
Türkiye	60
Italy	54
United Kingdom	54

Top Ten Imports from Europe, 2023 (\$ millions)



Sources: Bureau of Economic Analysis; U.S. Census Bureau; U.S. Department of Commerce; SelectUSA.